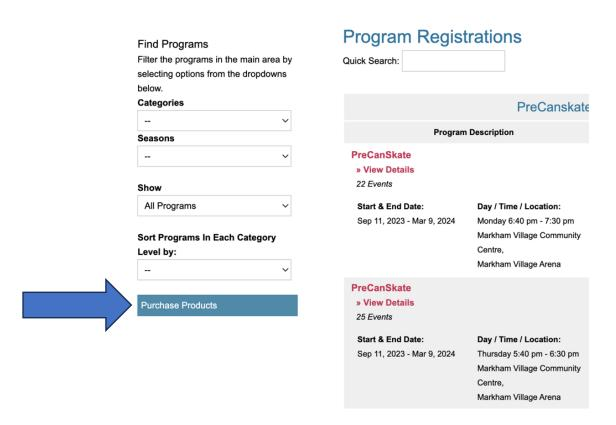
Instructions for Paying Test Fees Online

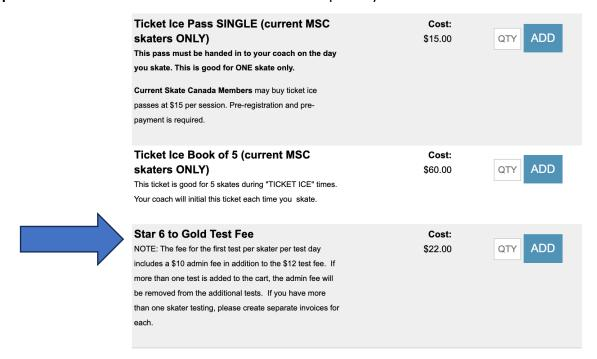
Step 1: Go to registration page on the MSC website (click on REGISTRATION)



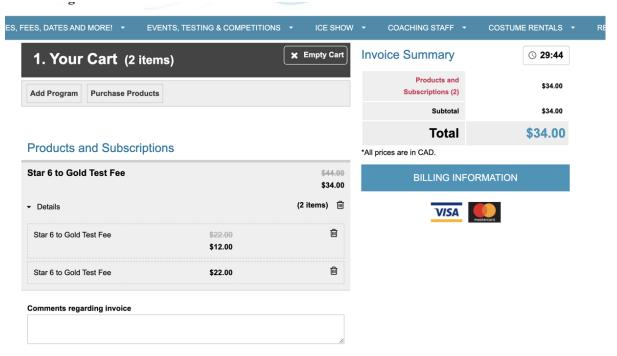
Step 2: From registration page, click on Purchase Products



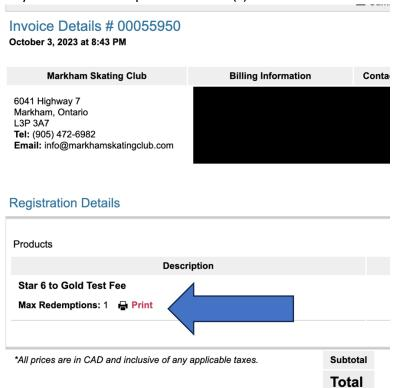
Step 3: Scroll down to Star 6 to Gold Test Fee. Enter quantity and add to cart.



Step 4: Uplifter will adjust the pricing for multiple tests. The first test is \$12 + \$10 admin fee. Additional tests are charged at \$12 each. The screenshot below shows a sample cart for a skater taking 2 tests. If a family has more than one skater testing, they will need to create separate invoices for each skater so that each skater is charged the admin fee once.



Step 5: Pay the invoice and print the ticket(s)



Step 6: Add your ticket to the test envelope and give it to your coach.

